



Typical Application



Laboratory dispensing.



Industry filling.

Features

- Split design, adding or deleting filling units freely.
- One controller can control 1-16 filling units.
- Each filling unit can recieve stop filling signal when bottle absent.
- You can check the working status os the filling units from controller.

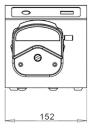
Model number

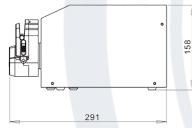
HF-CF600, HF-CF600 Plus, HF-CF600II, HF-CF600II Plus

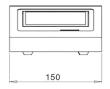
External Control Schematic Diagram

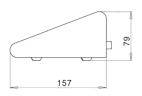
| - | _ | _ | • | - | _ | _ | - | - | _ |
|-----|-----|-----|----|------|------|------|-----|------|------|
| +5\ | GD1 | GD2 | NC | WCCW | R/S2 | R/S1 | COM | OUT1 | OUT2 |
| L | | _ | | Ö | | | L | | |

• Dimension Drawing









Drive Dimension Drawing

Controller Dimension Drawing

